# DATA SHEET

#### SVL-010004 series

### 9-inch combination LED headlight



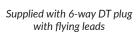


#### **Images**

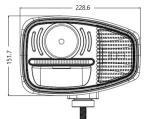


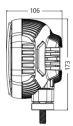


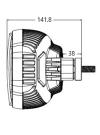














Polycarbonate Lens:

Die-cast aluminium, UV polyester Housing:

powder coating

Fixings: Stainless steel

## **Specifications**

**Functions:** Combination high/low beam 9-inch LED headlight,

DRL, direction indicator

Left- & right-hand versions available Left- & right- hand traffic versions available

LEDs: 1 x 30W Osram LED - low beam

> 1 x 30W Osram LED - high beam 2 x 5W Osram LEDs - DRL

1 x 12W Osram LEDs - direction indicator

Output: 2100 effective lumens - low beam

4000 effective lumens - high beam

500 effective lumens - DRL

960 effective lumens - direction indicator

Lens colour: Clear

ECE Reg 10 Certifications:

ECE Reg 6 ECE Reg 87 ECE Reg 112

9-32Vdc Voltage:

**IP68** IP rating:

Operating -40°C to +85°C temperature:

Single bolt mounting. Bolt fixing repositionable for Mounting:

either horizontal or vertical mounting

Wiring: Light supplied with 6-way DT compatible

receptacle and 6-way DT plug with flying leads

Brown = low beam Red = high beam White = DRL

Blue = direction indicator Black = ground (negative)

2.8A @ 12V / 1.4A @ 24V - low beam Average current 5.6A @ 12V / 2.5A @ 24V - high beam draw:

0.65A @ 12V / 0.32 @ 24V - DRL 0.8A @ 12V / 0.4A @ 24V - indicator

Reverse polarity Yes protection:

> Overvoltage Yes

protection:

Warranty: 3 years

#### Part numbers

SVL-010004-ECE-LHT	9" LED combo headlight, <b>PAIR</b> , high / low beam, DRL, DI, LHT
SVL-010004-ECE-RHT	9" LED combo headlight, <b>PAIR</b> , high / low beam, DRL, DI, RHT

Individual lights are also available to order separately













